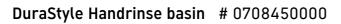
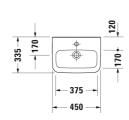
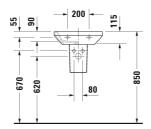
DDURAVIT









Handrinse basin	Dimension	Weight	Order number
without overflow, with tap platform, underneath glazed, 45 mm	0		
Colors			
00 White Alpin			
Variant			
•	450 x 335 mm	9.500 kilogram	0708450000
Sanitary ceramics with the special WonderGliss surface finitime to come. When ordering WonderGliss please add a "1" as eleventh d	9		
Accessory			
Slotted waste for washbasins without overflow	50 mm	0.300 kilogram	005024
Suitable products			
Siphon cover for # 070845,			085831
Recommended faucets			
Single lever basin mixer S ceramic cartridge, Projection 10 mm, flexible connection hoses 3/8", aerator adjustable, no spray, chrome, maximum temperature can be adjusted on installation, recommended operating pressure 1 - 5 bar, w pop-up waste set,	rmal		B21010001
Single lever basin mixer S ceramic cartridge, Projection 10 mm, flexible connection hoses 3/8", aerator adjustable, no spray, chrome, maximum temperature can be adjusted on installation, recommended operating pressure 1 - 5 bar, without pop-up waste set,			B11010002
Single lever basin mixer S ceramic cartridge, Projection 10 mm, flexible connection hoses 3/8", aerator adjustable, no spray, chrome, maximum temperature can be adjusted on installation, recommended operating pressure 1 - 5 bar, w pop-up waste set,	rmal		B11010001



DuraStyle Handrinse basin # 0708450000

|< 450 mm >|

Single lever basin mixer S ceramic cartridge, Projection 101 mm, flexible connection hoses 3/8", aerator adjustable, normal spray, chrome, maximum temperature can be adjusted on installation, recommended operating pressure 1 - 5 bar, without pop-up waste set,	B21010002
Single lever basin mixer S ceramic cartridge, projection 95 mm, aerator with Easy-clean sprayplate, normal spray, connection size DN15, recommended operating pressure 1 - 5 bar, with pop-up waste set, flow rate 5,0 l/min (3 bar),	WA1010001
Single lever basin mixer S ceramic cartridge, projection 95 mm, aerator with Easy-clean sprayplate, flow rate 5,0 l/min (3 bar), normal spray, connection size DN15, recommended operating pressure 1 - 5 bar, without pop-up waste set,	WA1010002
Single lever basin mixer S FreshStart connection size DN15,	WA1011001
Single lever basin mixer S FreshStart connection size DN15,	WA1011002
Single lever basin mixer S MinusFlow connection size DN15,	WA1012001
Single lever basin mixer S MinusFlow connection size DN15,	WA1012002

All drawings contain the necessary measurements which are subject to standard tolerances. They are stated in mm and are non-binding. Exact measurements, in particular for customised installation scenarios, can only be taken from the finished piece.